Apache Con 2022 Oct 6, 2022 Heesung Sohn Sr. Platform Engineer • StreamNative

Tech Deep Dive

# Understanding Pulsar Broker Load Balancing



### Heesung Sohn

Sr. Platform Engineer StreamNative A platform engineer at StreamNative based in the San Francisco Bay Area.

Currently focusing on Pulsar Broker Load Balancing.

Previously worked on scaling Aurora Mysql internals for its Serverless features at AWS.

LinkedIn https://www.linkedin.com/in/heesung-sohn-aa5b 9561/

Blog : Achieving Broker Load Balancing with Apache Pulsar https://streamnative.io/blog/engineering/2022-07-21-achieving-broker-load-balancin g-with-apache-pulsar/

Agenda

**Intro: Pulsar Broker Load Balancing** 

**Bundles** 

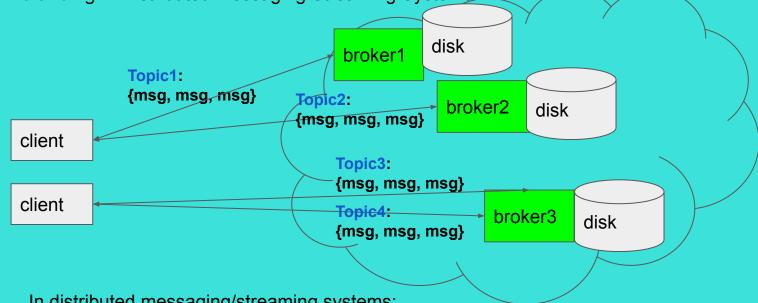
Auto Bundle Load Balance Logic

**Operation Tips** 

**On-going Work** 

Q&A

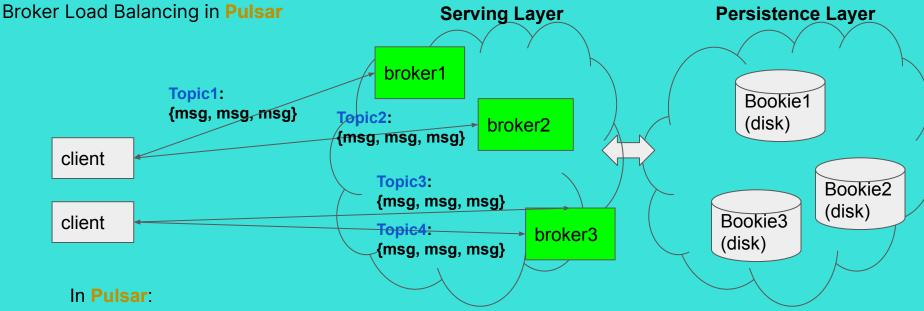
Load Balancing in Distributed Messaging/Streaming Systems



In distributed messaging/streaming systems:

- → Messages are grouped under topics
- → Message pub-sub for a topic is served by a **single** broker
- → Topics(or groups of topics) are considered as a "good" load-balance entity

In our context, Load balancing refers to efficiently distributing topic messages across brokers.



Pulsar separates serving-persistence layers.

- → Brokers serve topics' pub-sub sessions.
- → Brokers read/write messages in Bookies.

Broker Load balancing refers to efficiently distributing topic serving sessions across brokers.

Q: How does Pulsar make the Topic Load Balance efficient?

### **Understanding Broker Load Balancing** Idea: Dynamic Topic Rebalancing

Q: How does Pulsar balance topics(sessions) across brokers?

- A: Pulsar uses dynamic topic rebalancing.
- → Assign topics to underloaded brokers.
- → Unload topics from overloaded brokers(high cpu, memory, I/O ...)



Q: Is dynamic unloading possible without harming the performance?

A: Yes, Pulsar can seamlessly transfer topic sessions thanks to the serving-persistence separation.

In Pulsar, unlike monolithic systems,

Topic-broker assignments are "flexible" as brokers do not persist messages locally.

- → New owner brokers simply establish new sessions with the clients.
- → Minimal client connection jitters. New owner brokers look up bookie metadata.



Agenda

Intro: Pulsar Broker Load Balancing

**Topic Bundles** 

Auto Bundle Load Balance Logic

**Operation Tips** 

**On-going Work** 

Q&A

Topics are balanced to brokers at the bundle level

Topics are grouped into **bundles** as Broker Load Balancing Unit

### Q: Why need this middle layer group, bundles?

With the multi-tenancy nature, Pulsar needs to scale for millions of topics.

Problem: too much to track millions of the topic-level metadata

Solution: topic sharding/bundling.

## Topic-Bundle LooKup by Hashed Sharding Bundle Key Range(8bits): [0x00 .0x80. 0xFF1 bundle1 bundle2 topic1 topic2 topic3 hash("topic1") => 0x0F(bundle key) hash("topic2") => 0x4Fhash("topic3") => 0x8F

Agenda

Intro: Pulsar Broker Load Balancing

**Bundles** 

**Auto Bundle Load Balance Logic** 

**Operation Tips** 

**On-going Work** 

Q&A

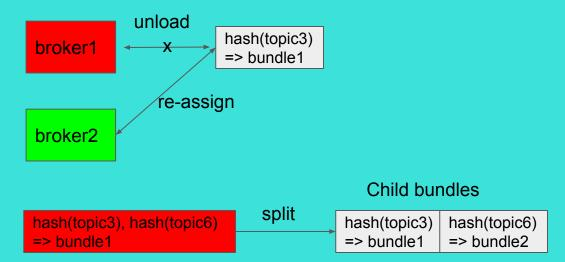
### **Understanding Broker Load Balancing** Auto Bundle Load Balance Logics in Pulsar

- 1. Bundle-Broker Assignment
- → Assign to a new broker when no owner



### 2. Bundle Unload

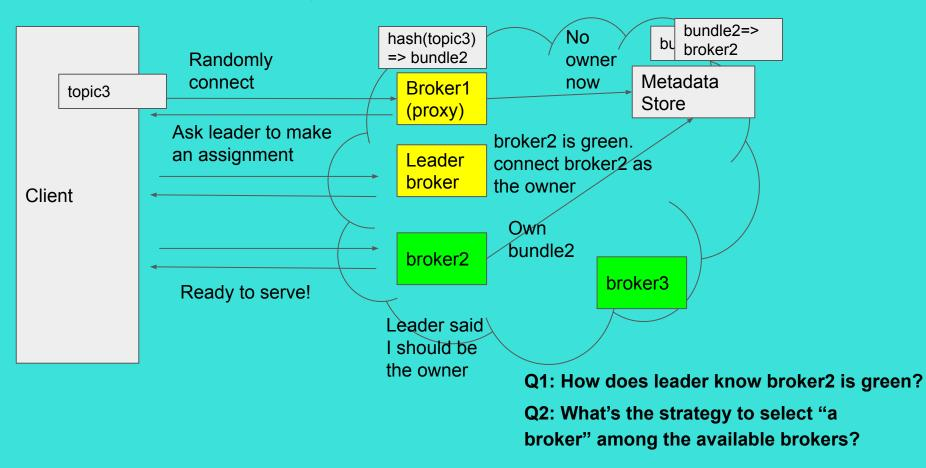
→ Unload bundles from overloaded to underloaded brokers



### 3. Bundle Split

→ Split overloaded bundles

Bundle-Broker Assignment (Assign a bundle to a new broker when no owner)



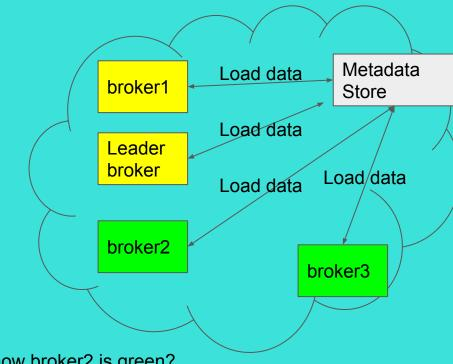
### **Understanding Broker Load Balancing** Leader collects global load info

### Bundle Load Data :

bundle-level msg in/out rates.

### Broker Load Data:

CPU, memory, and network throughput in/out rates.



Q1: How does leader know broker2 is green?

A: The leader broker collects global load info via Metadata Store.

Currently, the leader makes all load balance decisions.

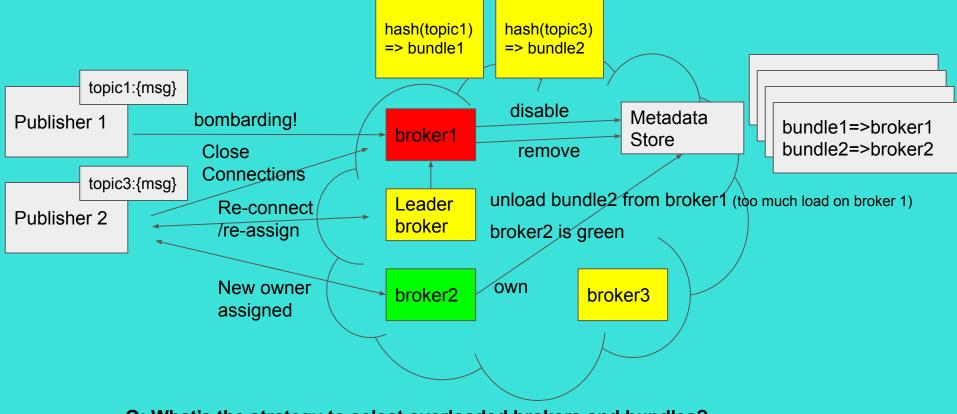
### **Understanding Broker Load Balancing** Bundle-Broker Assignment Strategy

### Q2: What's the strategy to select "a broker" among the available brokers?

A: Pulsar can configure the following strategies(configurable by ModularLoadManagerStrategy.)

```
LeastLongTermMessageRate(default)
                                                  LeastResourceUsageWithWeight(new)
load=
                                                  cur_load = max(cpu, mem, network)
                                                                                         Exponential
If max(cpu, mem, network) \leq threshold(85%)
                                                                                         Movina
                                                  load = w * load + (1 - w) * cur_load -
                                                                                         Average(EMA)
                                                                                         w = 0.9
= f(longTermMsgln, longTermMsgOut)
                                                  avq_load = avq(load) from all brokers' load
Select a random broker among least long-term
                                                  candidates = brokers, load < avg_load - \alpha_{(default 10\%)}
msg rate.
                                                  Select a random broker among the candidates
```

Bundle Unload (Unload bundles from overloaded to underloaded brokers)

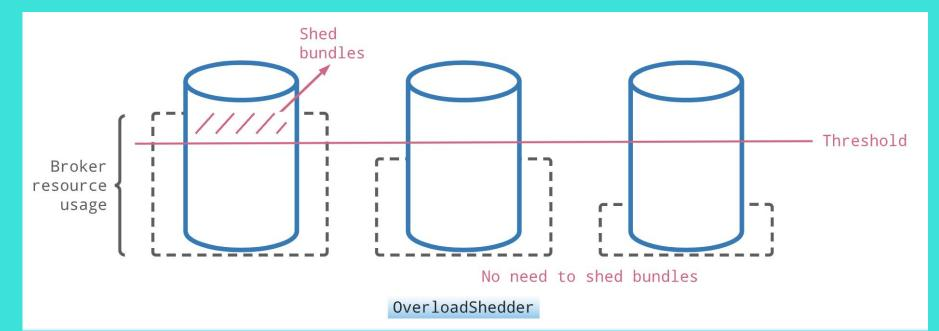


Q: What's the strategy to select overloaded brokers and bundles?

### **Understanding Broker Load Balancing** Bundle Unloading(Shedding) Overload Shedder Strategy

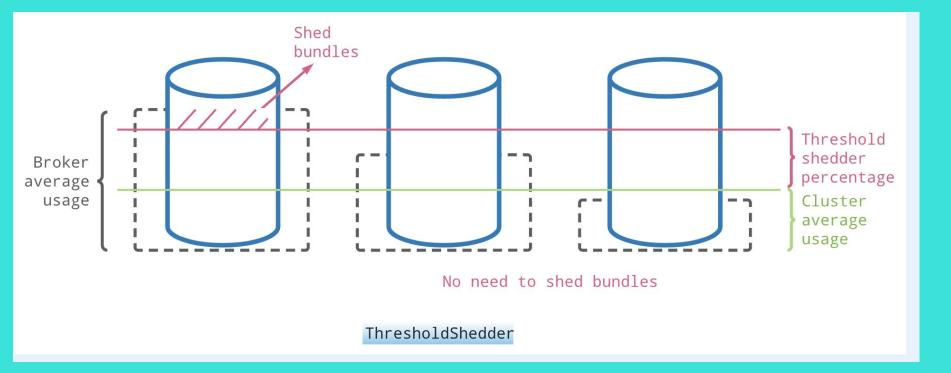
**Q: What's the strategy to select overloaded brokers and bundles?** 

A: Pulsar can configure ThresholdShedder(default), OverloadedShedder, UniformLoadShedder



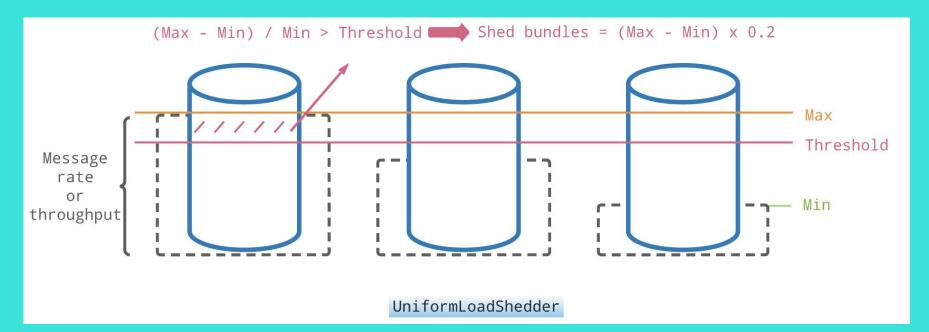
loadBalancerBrokerOverloadedThresholdPercentage= default 85%

### **Understanding Broker Load Balancing** Bundle Unloading(Shedding) ThresholdShedder Strategy



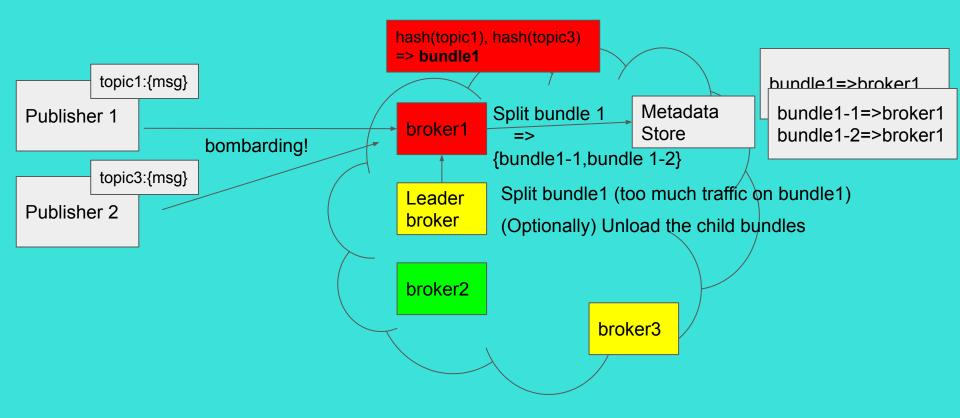
loadBalancerBrokerThresholdShedderPercentage = default 10<mark>8</mark>

### **Understanding Broker Load Balancing** Bundle Unloading(Shedding) UniformLoadShedder Strategy



loadBalancerMsgThroughputMultiplierDifferenceShedderThreshold loadBalancerMsgRateDifferenceShedderThreshold

### **Understanding Broker Load Balancing** Bundle split (Split overloaded bundles)



**Q: What's the strategy to split overloaded bundles?** 

### **Understanding Broker Load Balancing** Bundle Split Strategies

**Q: What's the strategy to split overloaded bundles?** 

A: Pulsar can configure when and how to splits bundles.

# Threshold-based Bundle Split Strategy (when to split)

Split bundles if any resource(OR gate) is beyond LoadBalancerNamespaceBundle\* thresholds.

### Defaults

LoadBalancerNamespaceBundleMaxTopics = 1000 LoadBalancerNamespaceBundleMaxSessions = 1000 LoadBalancerNamespaceBundleMaxMsgRate = 30000 LoadBalancerNamespaceBundleMaxBandwidthMbytes = 100

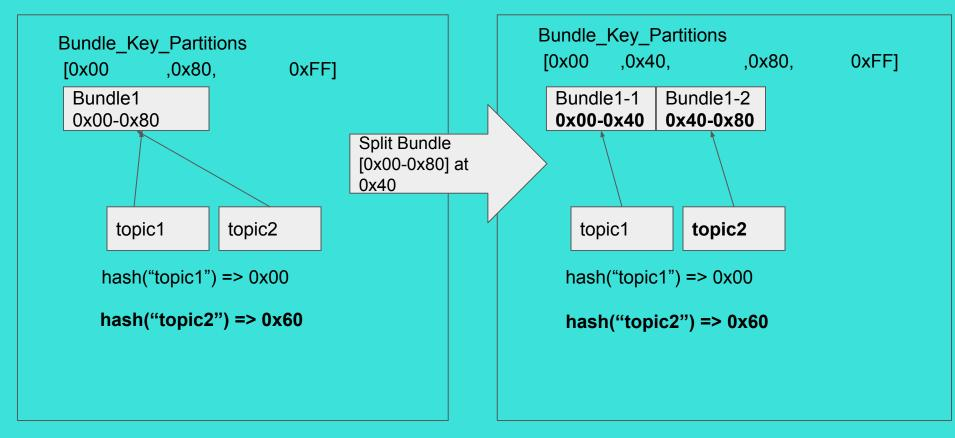
## Bundle Split Boundary Compute Strategy (how to split)

**RANGE\_EQUALLY\_DIVIDE\_NAME** (default): split to parts with **the same hash range size** 

**TOPIC\_COUNT\_EQUALLY\_DIVIDE**: split to parts with **the same topic count.** 

configurable by DefaultNamespaceBundleSplitAlgorithm.

### Understanding Broker Load Balancing RANGE\_EQUALLY\_DIVIDE\_NAME Split Example



Agenda

Intro: Pulsar Broker Load Balancing

**Bundles** 

Auto Bundle Load Balance Logic

**Operation Tips** 

**On-going Work** 

Q&A

Load Balance Metrics: Useful to monitor Load Balance Input / Output

Туре	Name	Description
Load Balance Input signal	pulsar_lb_bandwidth_in_usage	Broker bandwidth in usage % out of 100%
Load Balance Input signal	pulsar_lb_bandwidth_out_usage	Broker bandwidth out usage % out of 100%
Load Balance Input signal	pulsar_lb_memory_usage	Broker heap usage % out of 100%
Load Balance Input signal	pulsar_lb_directMemory_usage	Broker dict_memory usage % out of 100%
Load Balance Input signal	pulsar_lb_cpu_usage	Broker cpu usage % out of 100%
Load Balance Split Output	pulsar_lb_bundles_split_count	Bundle split counts
Load Balance Unload Output	pulsar_lb_unload_bundle_count	Bundle unload counts
Load Balance Unload Output	pulsar_lb_unload_broker_count	Bundle unload broker counts
Load Balance Assignment Output	pulsar_topics_count	Serving topic counts
Load Balance Assignment Output	owned-bundles	Bundle ownership cache size by caffeine_cache_estimated_size

### **Understanding Broker Load Balancing** Load Balance Dashboard



Useful Admin CLIs to Check Bundle States

### 1. How to list the bundles in the namespace

# bin/pulsar-admin namespaces bundles my-tenant/my-namespace
> "boundaries" : [ "0×0000000", "0×1000000", ..., "0xffffffff" ], "numBundles" : 16

### 2. How to list the topics in the bundle

# bin/pulsar-admin **topics list** my-tenant/my-namespace --bundle 0x00000000\_0x10000000 ⇒ persistent://my-tenant/my-namespace/my-topic

### 3. How to look up the bundle by topic

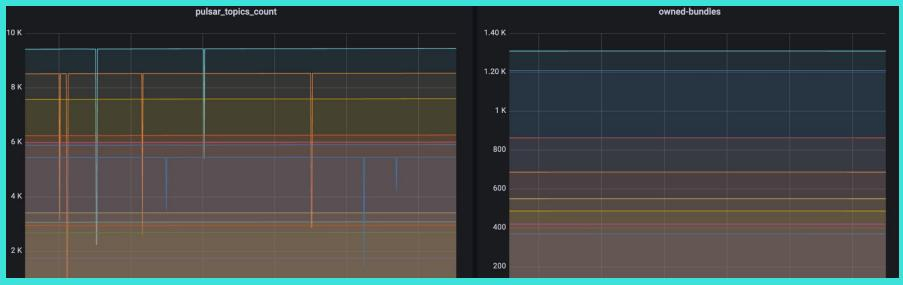
# bin/pulsar-admin **topics bundle-range** persistent://my-tenant/my-namespace/my-topic ⇒ 0×0000000\_0×10000000

### 4. How to look up the owner broker by topic

# bin/pulsar-admin topics lookup persistent://my-tenant/my-namespace/topic

⇒ pulsar://my-broker-1:6650

### **Understanding Broker Load Balancing** Manual Split and Unload



#### **Q:** Can Admin manually split and unload bundles?

A: Yes. The unloaded bundles will be reloaded to the next available brokers soon.

Let's check the CLIs for this operations.

How to check bundle load stats

}

### How to check bundle load stats

# pulsar-admin --admin-url http://my-broker-x-url:8080 broker-stats load-report ⇒

```
...
"bundleStats" : {
 "my-tenant/my-namespace/0×8000000_0xc000000": {
  "msgRateln" : 2100.99
  "msgThroughputIn": 2367100.92
  "msgRateOut" : 2100.99
   "msqThroughputOut" : 2367100.92
   "consumerCount": 2200,
  "producerCount" : 2200,
  "topics" : 2300,
  "cacheSize" : 107600
```

1. How to manually split and unload the bundles in the namespace # pulsar-admin namespaces split-bundle --bundle 0×8000000\_0xc0000000 -san range\_equally\_divide -u tenant/namespace

2. How to manually split and unload the largest bundles in the namespace # pulsar-admin namespaces split-bundle -b LARGEST -san topic\_count\_equally\_divide -u tenant/namespace

### 3. How to unload a bundle

# pulsar-admin namespaces unload tenant/namespace -b 0×80000000\_0xc0000000

### 4. How to unload every bundle in the namespace.

# pulsar-admin namespaces unload tenant/namespace

Agenda

Intro: Pulsar Broker Load Balancing

**Bundles** 

Auto Bundle Load Balance Logic

**Operation Tips** 

**On-going Work** 

Q&A

### **Understanding Broker Load Balancing** Recent Community Work

More randomized assignment strategy with additional signals

LearResourceUsageWithWeight, new bundle assignment <u>16281</u>

Improve input accuracy and output visibility

- Resource usage limit validation and better unload logging(sample non-unload decisions) 16937
- Disregard fluctuating memory when computing load report frequency (less zk overhead) 17598
- Better cgroup cpu usage collection (more accurate cgroup cpu usage) <u>17820</u>

### [PIP-192] Broker Load Balancer Improvement Project (architectural change) 16691

Goal 1: Make auto load balance fault-tolerant, consistent, distributed.

Currently	Proposal
Leader globally makes <b>all</b> load balance (assignment/unload/split) decisions and commands each owner broker via RPC with retries.	<ul> <li>Each owner broker decides and runs assignment and split logic.</li> <li>Leader broker still globally decides unload logic.</li> <li>RPC → Event-Sourcing : brokers reliability react on load balance commands from a persistent topic.</li> </ul>

Goal 2: Efficiently replicate ownership and load data across brokers for high-performance

Currently	Proposal
The metadata are persisted in ZK and replicated to all broker's in-memory cache(via watcher)	For the ownership data, use a persistent topic and replicate to all broker's in-memory cache(via topic table-view) For the load data, use non-persistent topics and replicate only necessary metrics. (light-weight)

Goal 3: Minimize the topic unavailability during unloading

Currently	Proposal
When clients tries to look up the new owner broker, they need to go through the bundle assignment logic via the leader broker.	Minimize the gap by " <b>transfer</b> ", where the new owner is pre-assigned.

Goal 4: Provide ways to manually override unload decisions to particular brokers.

Currently	Proposal
Not supported.	Introduce "dest" option in the unload admin command, using the new unload "transfer" behavior.

PIP-192: Topics and TableView for load data and bundle ownership store

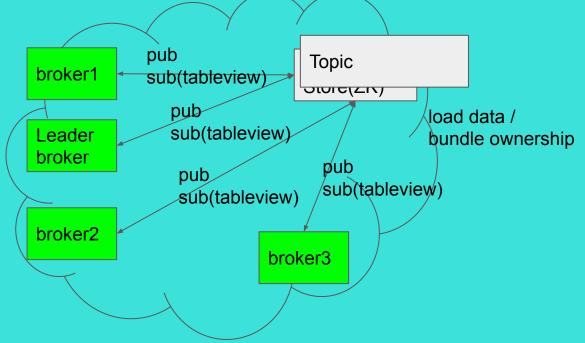
### Long-term Goal:

- Minimize ZK(Metadata store) dependency ZK dependency discussions

### **Proposal:**

Pulsar already has solutions to replicate such light-weight KV stores.

Use **Topic** and **TableView** to store and replicate load and bundle ownership data



In PIP-192, the bundle ownership topic is called as **"Bundle State Channel".** 

### **Understanding Broker Load Balancing** PIP-192: Bundle State Channel

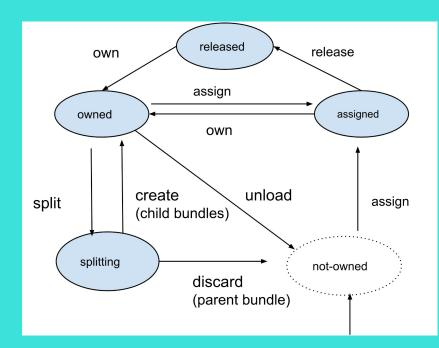
BSC is a bundle ownership store for owner broker discovery(lookup).

- A persistent topic with table-view
- All brokers publish and consume the ownership state(table-view).
- Materialize the global ownership state, by the topic auto compaction.
- Ownership look-ups can be deferred if the bundle states are in-flight(not "owned")

### BSC broadcasts bundle state changes.

- Broadcast the *total order* of all bundle state changes (sequential consistency)
- All brokers react(plays their role) on the bundle state changes.

### **Bundle State Life Cycles**



## PIP-192: Bundle State Channel PoC Demo

- Bundle State Channel
- Auto Bundle Assignment
- Auto Bundle Unload
- Manual Bundle Transfer
- Compaction
- Recovery

## **Questions?**

Apache Con 2022 Oct 6, 2022 Heesung Sohn Sr. Platform Engineer • StreamNative

**Tech Deep Dive** 

Understanding Broker Load Balancing

Thank you!