Learning about AI/ML for Text, with Wordle!

Nick Burch

Berlin Buzzwords 2022

Nick Burch

Director of Engineering



@Gagravarr

Code, Sample Data, Slides

github.com/Gagravarr/BBuzz22-ML_Text All code in slides is taken from here!



Our talk today

- Not your typical AI talk...
- AI, Text and Wordle!
- AI and Text how?
- Do we need an AI?
- "Simple" AI for text
- Neural Networks
- Making it better
- Further resources

What is AI?

And ML?

And why now?

AI - Artificial Intelligence

ML - Machine Learning

(Larry) Tesler's Theorem - "AI is whatever hasn't been done yet." Which makes... ML what we can do today! First big "AI Bubble" was mid-1980s, over \$1 billion in AI startups that were generally touted as "expert systems" Two problems - not enough training data available, computers much more expensive than the experts they were trying to replace

More expensive than the old experts?


Moore's Law to the rescue! One million dollars worth of 1985 computing power costs under one dollar today.

Amazon will rent you a machine with 1 TB of memory for roughly the cost of a latte per hour.

A 4 TB memory machine is about \$25 / hour, less if reserved!

A 6 TB memory machine is about \$55 / hour

A 48 TB memory machine is available, pricing not disclosed, but it exists...



https://xkcd.com/1838/

No data or software?

We have a lot more data available to train our ML models on.

You may not have Google's 3.5 billion searches per day, or Facebook's 65 billion messages today, but your company is certainly generating more than a few punchcards of data...

Open Source libraries and frameworks for AI / ML make it easy to get started, mean you can focus on your problem, not the system.

https://www.ft.com/content/c93725c4-5e34-4b3b-aae8-dd4c241abebd There is no such thing as 'data'

Benedict Evans

Technology is full of narratives, but one of the loudest and most persistent concerns artificial intelligence and something called "data".

Al is the future, we are told, and it's all about data — and data is the future, and we should own it and maybe be paid for it. And countries need data strategies and data sovereignty, too. Data is the new oil.

This is mostly nonsense. There is no such thing as "data", it isn't worth anything, and it doesn't belong to you anyway.

https://www.ft.com/content/c93725c4-5e34-4b3b-aae8-dd4c241abebd

Most obviously, data is not one thing, but innumerable different collections of information, each of them specific to a particular application, that can't be used for anything else.

For instance, Siemens has wind turbine telemetry and Transport for London has ticket swipes, and those aren't interchangeable. You can't use the turbine telemetry to plan a new bus route, and if you gave both sets of data to Google or Tencent, that wouldn't help them build a better image recognition system.

You need to build your own models for your data

Lots of Tutorials

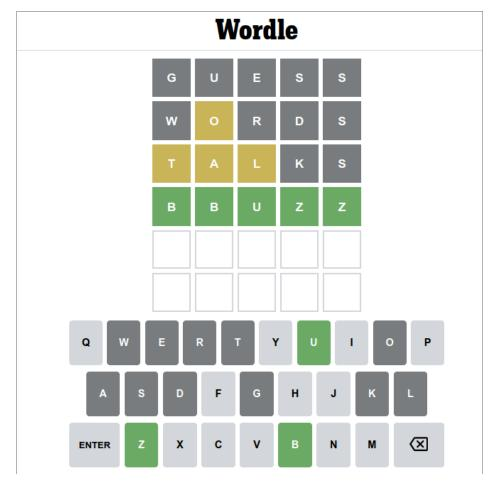
But most beginners ones focused on Numbers and/or Images

And most of the Text-related tutorials assume a fair amount of existing knowledge on ML and/or text analysis Let's try to use this session to cover some basics, so you stand a chance of following the other tutorials and courses out there!

As we all have different data....

There's no generic talk I can give to help everyone!

So let's pick a simple-ish area as our example, that you hopefully all know....



nytimes.com/wordle

In case you don't know Wordle

Simple, web-based word game, developed by Josh Wardle, and sold to the New York Times in 2022 6 attempts to guess a 5-letter word, with colours indicating if the letter is unused / wrong place / correct place Now available (unofficially) in lots of different languages, and with many different variants! Spoiler-free sharing via coloured squares, helped drive viral success

You can get the word lists out of the JavaScript

But system dictionaries work pretty well too, and aren't cheating! If you're working with other languages, remove accents For a fun game, take care with plurals, past tense suffixes etc, but our AI won't mind those too much...

Unix Tools to the Rescue!

```
#!/bin/bash
DICTDIR="/usr/share/dict/"
DICTS="british-english french spanish"
for LANGUAGE in $DICTS; do
 DICT=${DICTDIR}${LANGUAGE}
 cat $DICT | \
    iconv -f utf8 -t ascii//TRANSLIT - | \
    tr '[:upper:]' '[:lower:]' | \
    grep '^[a-z][a-z][a-z][a-z]$' > wordle/$LANGUAGE
```

```
for LANGUAGE in $DICTS; do
  echo $LANGUAGE
  echo `head -10 wordle/$LANGUAGE | tail -10`
  echo `sed -n '2000,2010p' wordle/$LANGUAGE`
  echo `sed -n '3000,3010p' wordle/$LANGUAGE`
  echo `tail -10 wordle/$LANGUAGE`
  echo ""
done
british-english
aaron abbas abdul abner abram abuja accra acrux acton acuff
brags braid brain brake brand brash brass brats brave bravo brawl
fours fowls foxed foxes foyer frack frail frame franc frank frats
zings zippy zombi zonal zoned zones zooms eclat epees etude
french
abaca abats abbes abces abeti abima abime abime ables aboie
emeut emiai emias emiat emiee emier emies emies emiez emirs emise
hales hales hales halez halez halle halls halos halte halva hamac
zones zones zonez zooma zoome zoome zooms zouka zouke zouke
spanish
abaca abaco abada abadi abajo abano abasi abate abati abece
goles golfa golfo golpe gomar gomel gomer gomia gonce gongo gorda
natri nauta naval navio nebel nebli nebro necia necio nefas negar
zumbo zumel zupia zurba zurda zurdo zureo zurra zuzar zuzon
```

Do we need an AI at all?

(This is a question you should be asking yourself in general for your problem!)

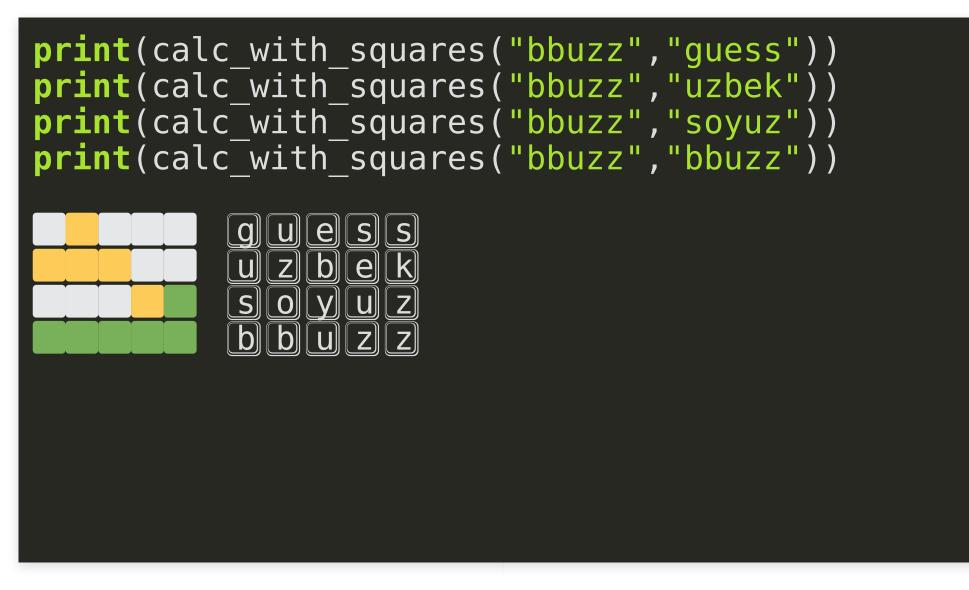
For Wordle, no...

Regular Expressions plus a dictionary of words does pretty well Bayes Theorum plus frequency analysis plus normal stats techniques works very well Shannon Entropy with Information Theory is pretty close We're not doing Wordle + AI to make the best solver! We want to learn about AI for Text with Wordle

Printing the squares in a few lines

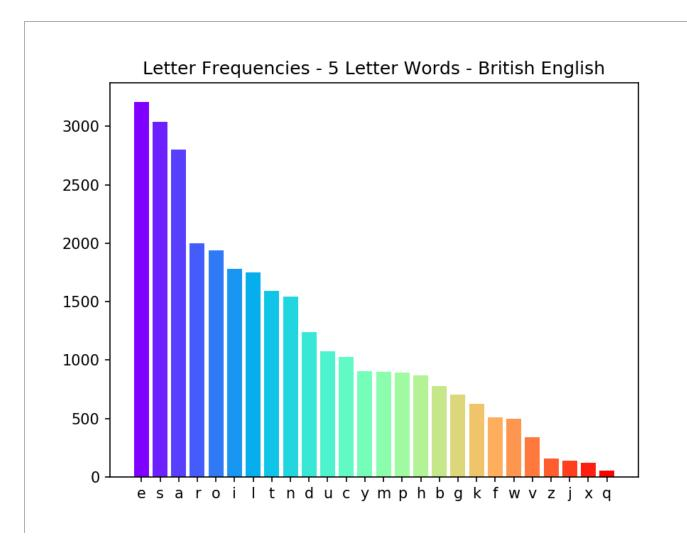
```
result green = "\U0001F7E9"
result yellow = "\U0001F7E8"
result white = "\u2B1C"
result black = "\u25A0"
def calculate squares(actual, guess):
  res = []
  for i in range (0,5):
     if guess[i] == actual[i]:
        res += result green
     elif guess[i] in actual:
        res += result yellow
     else:
        res += result white
  return "".join(res)
def calc with squares(actual, guess):
   return calculate_squares(actual, guess) + " " + \
          " ".join( [ "%s\u20e3" % x for x in guess ] )
```

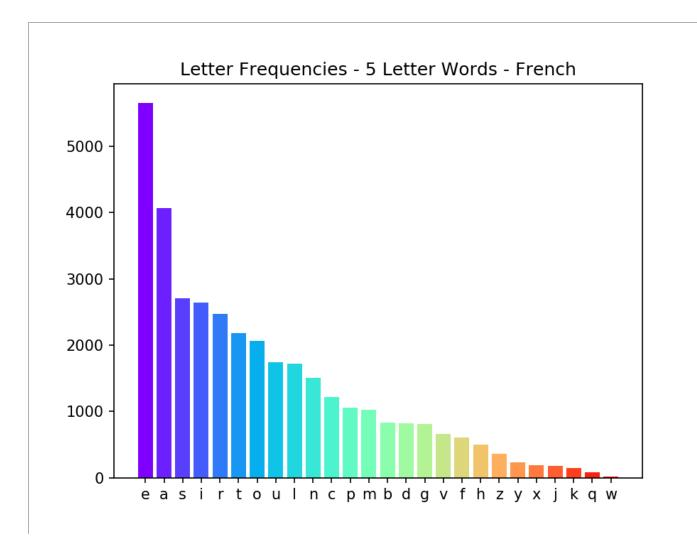
Let's give it a try!



Now we can score and print the boxes....

What does our word list look like?





How do we get those graphs?

```
words = pd.read csv("wordle/british-english", header=0, names=["word"])
as letters = words["word"].str.split('',n=5,expand=True).drop(0, axis=1)
print(as letters.head(5))
  1 2 3 4 5
0 a b b a s
1 a b d u l
2 a b n e r
3 a b r a m
4 a b u j a
letter counts = Counter(as letters.values.flatten())
print(letter counts.most common(10))
[('e', 3210), ('s', 3037), ('a', 2803), ('r', 1996), ('o', 1938), ('i', 1783), ('l', 1751), ('t', 1589), ('n',
1545), ('d', 1236)]
ordered_letters = OrderedDict(letter_counts.most_common())
print(ordered letters)
OrderedDict([('e', 3210), ('s', 3037), ('a', 2803), ('r', 1996), ('o', 1938), ('i', 1783), ('l', 1751), ('t',
1589), ('n', 1545), ('d', 1236), ('u', 1072), ('c', 1025), ('y', 904), ('m', 899), ('p', 891), ('h', 866),
('b', 774), ('g', 706), ('k', 627), ('f', 511), ('w', 496), ('v', 340), ('z', 158), ('j', 137), ('x', 119),
('q', 52)])
letter colors = plt.cm.get cmap("rainbow")(np.linspace(0,1,len(letter counts)))
plt.bar(ordered letters.keys(), ordered letters.values(), color=letter colors)
```

A few key Python libraries to know about

Pandas Numpy Matplotlib SciKitLearn Python Collections

We can load data, draw coloured boxes, are we good to go?

ML techniques don't like letters and words...

ML needs a matrix of numeric values

Ideally mostly -1.0 to 1.0 or 0.0 to 1.0 One value for each *feature* of the thing to learn / predict on Can be sparse (only a few non-zero values) or dense (mostly non-zero) More features requires more memory and more CPU, so a tradeoff!

How can we turn our text into something like that?

An aside - some terminology

Feature - An input variable, a value for one aspect of the thing to predict. eg height / weight / 1st RGB channel
 Label - The value to be predicted / trained for, eg Dog / Cat / price of house the features describe
 Training - Creating / learning a model to map from the features to the label
 Inference - Applying the model to something new to get a prediction
 <u>https://developers.google.com/machine-learning/crash-course/framing/ml-terminology</u>

An aside - some terminology

Regression - A model to predict continuous values. eg "Given the location and number of bedrooms, what's the likely price of a house"

Classification - A model to predict discrete values. eg "Is this an image of a Dog, a Cat or a Wombat?"

Clustering - A model to group similar things together. If those are labelled, it's classification. If those aren't

labelled, it's clustering, and relies on unsupervised machine learning

https://developers.google.com/machine-learning/clustering/overview

If we were dealing with lots of text

If we had sentances, phrases, full-text search documents etc

One-Hot encoding - 1 if present, otherwise 0

CBOW Count - how many times across the *continuous bag of words* each term occurs. (This looses position information though)

TF-IDF - term frequency, inverse document frequency. Down-weight common words, weight rarer terms higher, adjust for document length

See my talk from last year's conference for more on all this!

Now, back to Wordle...

What would make a good starting word?

We want words with as many popular letters as possible! Can we figure that out?

```
def score by letter counts(wordrow):
  word = wordrow["word"]
   return np.product(
              [letter counts[l]*1.0/max letter count for l in word] )
words letterscore = words.copy(deep=True)
words letterscore["score all"] = words letterscore.apply(
                          lambda x: score by letter counts(x,False), axis=1)
words letterscore.head(5)
words letterscore.sort values("score all",ascending=False).head(5)
   word score all
0 abbas
         0.041942
1 abdul
         0.014769
         0.063013
2 abner
3
 abram
         0.032017
4 abuja
         0.002620
      word score all
2700 eases
             0.781623
1700 asses
             0.739499
1154 reese
             0.588295
4896 seers
             0.556590
2761 erase
             0.513704
```

Is *Eases* a good starting word?

Double letters are actually bad to start, because we don't get as much information out First word isn't just about the greens, it's also about the yellows If we exclude words with double letters, what then?

This time excluding words with duplicate letters

```
remove duplicate letters = lambda word: "".join(set(word))
def score by letter counts(wordrow, skip duplicates=False):
  word = wordrow["word"]
  if len(remove duplicate letters(word)) != 5:
      return 0
  return np.product(
              [letter counts[l]*1.0/max letter count for l in word] )
words letterscore["score nodup"] = words letterscore.apply(
                           lambda x: score by letter counts(x), axis=1)
render(words letterscore.sort values("score nodup",ascending=False).head(5))
      word score all score nodup
             0.310143
1684
     arose
                          0.310143
             0.285338
4599
     raise
                          0.285338
1681 arise
             0.285338
                          0.285338
26
     aires
             0.285338
                          0.285338
             0.285338
83
     aries
                          0.285338
```

Are *Raise* and *Arise* the same?

Full stats analysis would compute and compare frequencies taking account of the letter position Other talks are available on the best way to solve Wordle with stats!

How about TF-IDF?

Lots of talks at Buzzwords about search scoring TF-IDF, BM-25, more advanced techniques Would they help our approach? Handily, SciKitLearn has TF-IDF support available

```
print(tfidf.get_feature_names());
```

```
['a', 'b', 'c', 'd', 'e', 'f', 'g', 'h', 'i', 'j', 'k', 'l', 'm', 'n', 'o', 'p', 'q', 'r', 's', 't', 'u', 'v',
'w', 'x', 'y', 'z']
```

```
words_letterscore["score_tfidf"] = pd.Series([
    tfidf_matrix[idx].sum()/5 for idx in range(len(words)) ])
words letterscore.sort values("score tfidf",ascending=False).head(5)
```

	word	score_all	score_nodup	<pre>score_tfidf</pre>
2219	chump	0.002236	0.002236	0.447000
2661	duchy	0.003120	0.003120	0.446862
2058	bumpy	0.001763	0.001763	0.446853
2673	dumpy	0.002815	0.002815	0.446760
4039	mucky	0.001643	0.001643	0.446317

Chump, Duchy, Bumpy, Dumpy, Mucky

IDF - inverse document frequency - has hurt us here

For a starting word, we want common letters, but IDF has boosted onces there aren't in that many words

Not terrible - no Zs - but not great

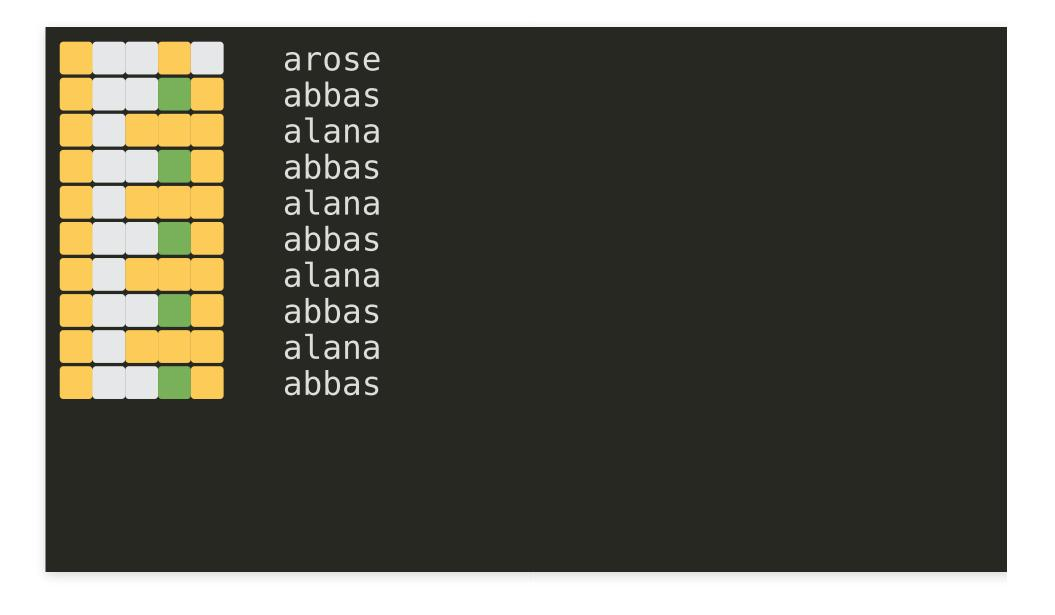
We want to narrow down the possible answer space as quickly as possible, and these won't usually help as much

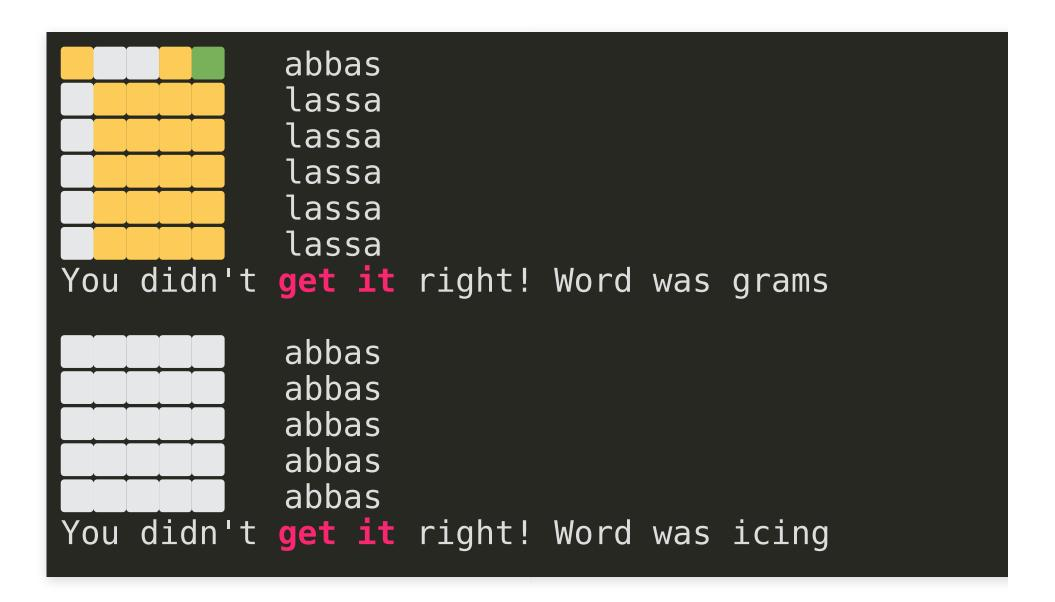
Understand your data

You need to understand your data You need to understand what's good and what's bad Just because you can get a score, doesn't mean it's the right one...

Our first AI Bot - Multinomial Naive Bayes

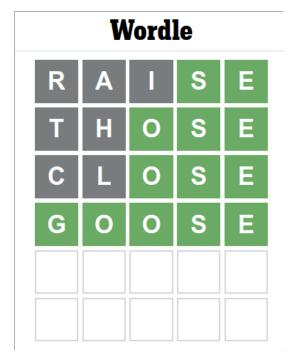
Classier which can predict from learning what's similar Feed it all the words as a matrix, eg TF-IDF of letters Can give it a word, and it will suggest similar ones Can give it some letters, get "good" words based on those





It's pretty terrible...

Classifier gets stuck Classifier - only ever a single answer Doesn't understand about misses Doesn't know about letter positions Very similar words are bad in wordle!



The kinds of wordles I hate... similar words aren't good!

K-Means Clustering

Would help us find similar words, clustering groups together Approach would let us find the best number of clusters, we can use eg Silhouette Coefficient to test the best tradeoff between different cluster sizes However, we still don't want lots of similar words...

Some other terms to be aware of

Embeddings and Feature Extraction

Even from just a few hundred talks, our TF-IDF had a lot different terms in it. However, most talks only use a subset of those terms, so lots of TF-IDF matrix values are 0. Our TF-IDF is *sparse*

Bayse and K-Means, amongst others, are fine with sparse matricies. Other techniques, eg Neural Networks, need *dense* matricies, where most values are non-zero

Using stop-words and stemming helps a little bit here, but we need a few more orders of magnitude change! https://scikit-learn.org/stable/modules/feature_extraction.html#text-feature-extraction

https://developers.google.com/machine-learning/crash-course/embeddings/obtaining-embeddings

Embeddings and Feature Extraction

TF-IDF has no semantic information Word order matters - information dependsing on the context The place of the word in the sentence makes a big difference! *My kindle is easy to use, I do not need help I do need help, my kindle is not easy to use* And with our terrible MNB bot, where in the word the letter goes!

Testing, Cross Validation

When we know what our model should be predicting for a set of input data (eg what the human-provided labels are for a bunch of input features), we need to measure how well the model does!

Train on one set of known-data, then predict against another set, and see how close the predictions came to what we know are the answers

Our model might do *too well*, if it ends up learning some specific bits of our training data, this is *over-fitting* Generally we want a train / test split, and maybe validate too, which should all be representative of the data we'll predict with

If we don't have much data available, we can train the model several times with different segments as train/test, and ensure always similar accuracy

Hyper-parameters and tuning

A hyper-parameter is anything we tune / select / change in our ML, that's independant of the data and of the features selected

eg k-means, that includes the range of clusters to try fitting to

Often relate to seeds, steps, number of clusters / layers, how much to change between iterations, and how much to leave alone

Pick the wrong parameters, and your model might get stuck in a local minima a long way off the best answer, or might take ages to converge, or may never even complete!

Along with identifying appropriate features, and cleaning your data, selecting appropriate hyper-parameters is a tough bit of data science

Errors

For a binary classification, there are 4 possible states: True Positive, True Negative, False Positive and False Negative

What to aim for depends on your problem, and the distribution of your data

eg if detecting cancer, is it better to give someone the all-clear when they actually have cancer (false negative)? Or to send them for treatment that they don't need (false positive)

Precision is ratio of correct values in our results, **recall** is ratio correct-found to correct-all. **Confidence** is how well the model thinks it did.

Biases

If you input data is biased, the model will be biased

If you try to hide some biases from your model, it might still find them from other features.

eg hide Gender, but leave in Name. eg hide Race, but leave in postal code / zipcode, or first / elementary school Be aware of your data biases, be aware of how people will use your model, try to re-weight your models to counteract biases

Be aware of implicit biases in your data, and impact if model is fed data from somewhere else / something else

BERT, Word2Vec, ELMo

Word Embeddings, fairly small vector space (few hundred dimenstions) Similar words located nearby, direction through vector space carries meaning Can do reasoning - Berlin is to Germany as Paris is to ??? Big part of semantic / neural search, see most of yesterday's talks!

```
from mxnet import nd
from mxnet.contrib.text import embedding
glove = embedding.GloVe(pretrained file name='glove.6B.50d.txt')
def find nearest(vectors, wanted, num):
    # 1e-9 factor is to avoid zero/negative numbers
    cos = nd.dot(vectors, wanted.reshape((-1,))) / (
            (nd.sum(vectors * vectors, axis=1) + 1e-9).sqrt() *
           nd.sum(wanted * wanted).sqrt())
    top n = nd.topk(cos, k=num, ret typ='indices').asnumpy().astype('int32')
    return top n, [cos[i].asscalar() for i in top n]
def get analogy(token a, token b, token c, embed):
    vecs = embed.get vecs by tokens([token a, token b, token c])
    x = vecs[1] - vecs[0] + vecs[2]
    topk, cos = find nearest(embed.idx to vec, x, 1)
    return embed.idx to token[topk[0]] # Remove unknown words
def print analogy(token a, token b, token c, embed):
    anal = get analogy(token a, token b, token c, embed)
    print("The analogy for %s -> %s of %s is %s" %
                                (token a, token b, token c, anal))
print analogy('berlin','germany','paris', glove)
```

Can this help us solve Wordle?

No

We know what letters we do / don't need in our word We don't know anything about what it means....

Can this help with anything else?

Semantle - https://semantle.com/

We can re-implement this in a few lines of Python with Apache MXNet! Also very helpful for improving relevency in search, if done right...

Are any ML techniques of use

Re-inforcement Learning https://pypi.org/project/gym-wordle/

Some other Wordle solving resources

<u>http://diamondgeezer.blogspot.com/2022/01/wordle-stats.html</u> <u>https://medium.com/@tglaiel/the-mathematically-optimal-first-guess-in-wordle-cbcb03c19b0a</u> <u>https://aperiodical.com/2022/02/a-mathematicians-guide-to-wordle/</u> <u>https://www.mynl.com/static/blog/wordle.html</u>

Code, Sample Data, Slides

<u>github.com/Gagravarr/BBuzz22-ML_Text</u> All code from slides, plus additional bits

