CLOUDERA APACHECON

Logging modernization and cybersecurity at scale with (Mi)NiFi, Kafka and Flink

Pierre Villard



Pierre Villard

Director of Product Management, Data in Motion @ Cloudera Committer and PMC member of Apache NiFi (involved since 2015)

Twitter/Github - @pvillard31





Apache NiFi - a software developed 16 years ago by the NSA



2006

NiagaraFiles (NiFi) was first incepted at the National Security Agency (NSA)



November 2014

NiFi is donated to the Apache Software Foundation (ASF) through NSA's Technology Transfer Program and enters ASF's incubator.



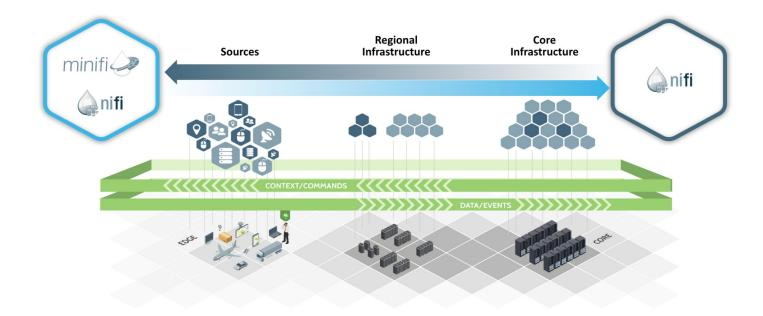
July 2015

NiFi reaches ASF top-level project status





What is NiFi used for?

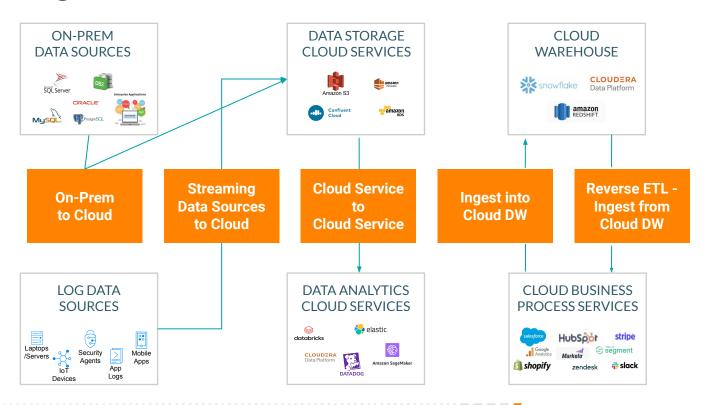




Common challenges for the modern data stack

DIFFERENT SYSTEMS

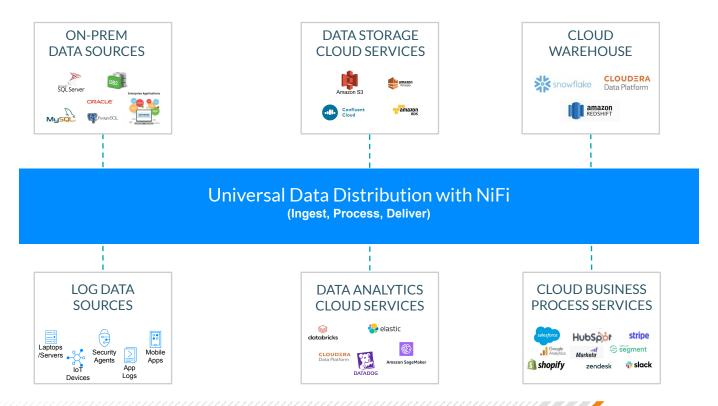
SIMILAR PROBLEMS





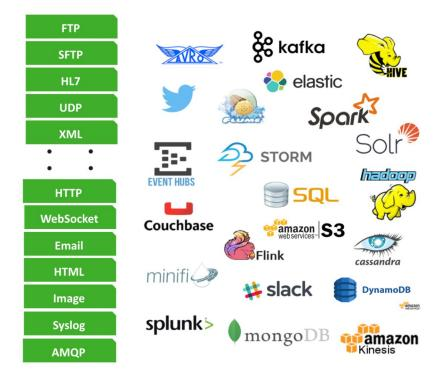


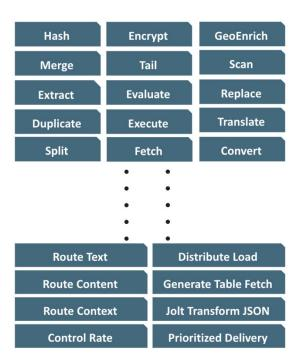
NiFi, the gateway for Universal Data Distribution





500+ components for Universal Data Distribution









The NiFi ecosystem

- NiFi Powerful and scalable directed graphs of data routing, transformation, and system mediation logic.
- MiNiFi (Java version) Complementary data collection approach that supplements the core tenets of NiFi in dataflow management, focusing on the collection of data at the source of its creation.
- MiNiFi (C++ version) The C++ implementation is an additional implementation to the one in Java with the aim of an even smaller resource footprint. Perspectives of the role of MiNiFi should be from the perspective of the agent acting immediately at, or directly adjacent to, source sensors, systems, or servers.
- **NiFi Registry** Complementary application that provides a central location for storage and management of shared resources across one or more instances of NiFi and/or MiNiFi.
- **NiFi C2 Server** Command and control server to manage many disparate agents running on all sorts of devices, to coordinate their work and to push out revised flows/configurations.
- NiFi Fluid Design System Atomic reusable platform providing consistent set of UI/UX components.



Apache NiFi in a few numbers

A very active project with a dynamic community & comparison with ACEU 2019

2400+ members on the Slack channel (535+ - 3 years ago)
450+ contributors on Github across the repositories (260+ - 3 years ago)
60 committers in the Apache NiFi community (45 - 3 years ago)
Apache NiFi 1.18.0 to be released soon (RC vote in progress!) (NiFi 1.10 - 3 years ago)
12M+ docker pulls of the Apache NiFi image (1M+ - 3 years ago)



Log Modernization & Cybersecurity

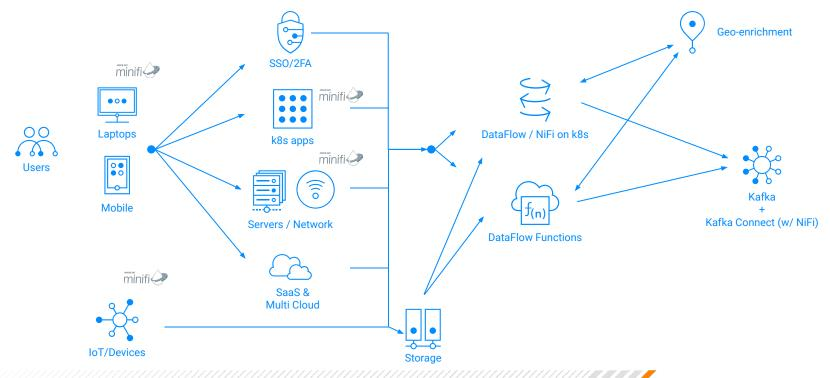
Challenges and problem statement

- A lot of systems / softwares across the company
- Different AuthN/AuthZ mechanisms
- Various formats/schemas
- Need for normalization of the data and enrichment
- Need to take actions in real time



Architecture in the context of cybersecurity use cases (1/2)

Apache NiFi for Universal Data Collection & Distribution

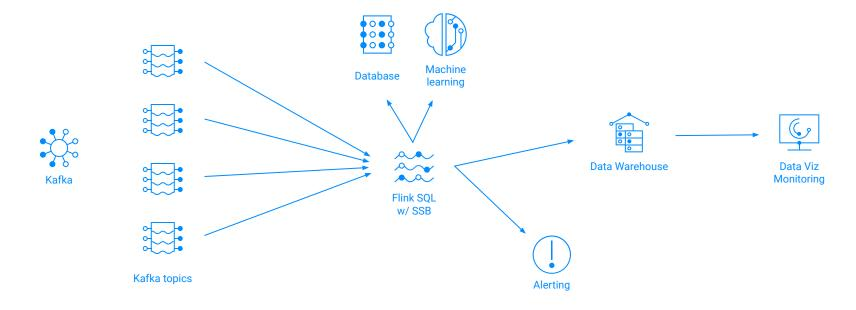






Architecture in the context of cybersecurity use cases (2/2)

Kafka & Flink (Flink SQL with Stream SQL Builder) for real time analytics





Logs formats & normalization

NiFi Record Readers

Some Record Readers are available in NiFi to help you with logs processing:

- CiscoEmblemSyslogMessageReader
- CEFReader
- GrokReader
- IPFIXReader
- SyslogReader
- WindowsEventLogReader
- Netflow
- etc
- + scripted ones + extensibility



Example with CiscoEmblemSyslogMessageReader

https://medium.com/cloudera-inc/processing-cisco-asa-logs-with-cloudera-flow-management-f09cdf7382c3

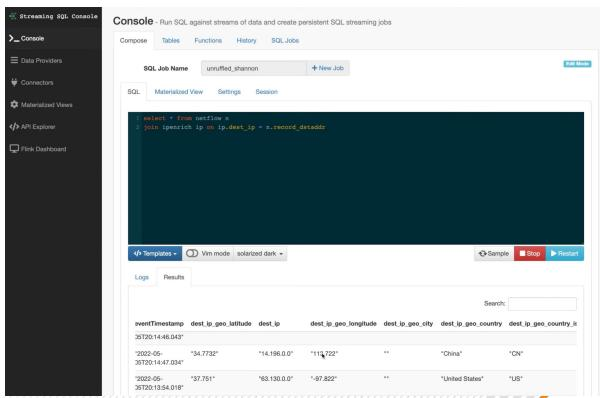
2022-01-01T12:00:00Z
APPLIANCE-1 %ASA-6-725001:
Starting SSL handshake
with client
OUTSIDE:10.0.0.1/1024 to
192.168.1.100/443 for TLS
session



```
"format": "PARSED",
  "log": "2022-01-01T12:00:00Z APPLIANCE-1 %ASA-6-725001: Starting SSL
handshake with client OUTSIDE:10.0.0.1/1024 to 192.168.1.100/443 for
TLS session",
  "timestamp": 1641038400000,
  "hostname": "APPLIANCE-1",
  "message": "Starting SSL handshake with client OUTSIDE:10.0.0.1/1024
to 192.168.1.100/443 for TLS session",
  "facility": "ASA",
  "level": 6,
  "messageNumber": 725001,
  "peerType": "client",
  "sourceInterface": "OUTSIDE",
  "sourceAddress": "10.0.0.1",
  "sourcePort": "1024",
  "destinationAddress": "192.168.1.100",
  "destinationPort": "443",
  "handshakeProtocol": "TLS"
```



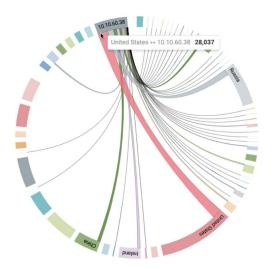
FlinkSQL & SSB





Dashboarding & DataViz







THANK YOU

CLOUDERA